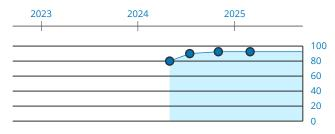



7. Belgium 92.50

Population	11.8 million
Area (km²)	30.7 thousand
GDP per capita (\$)	69.1 thousand

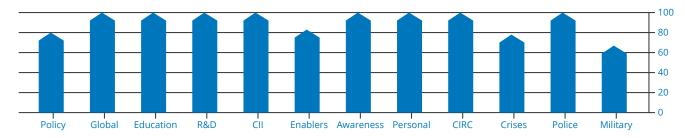
RANKING TIMELINE

NCSI DEVELOPMENT TIMELINE





NCSI FULFILMENT PERCENTAGE



STRATEGIC CYBERSECURITY INDICATORS

1. CYBERSECURITY POLICY	•		12—(15) (80%)
1.1. High-level cybersecurity leadership	•	3	
1.2. Cybersecurity policy development	0	3	
1.3. Cybersecurity policy coordination	0	3	
1.4. National cybersecurity strategy	0	3	
1.5. National cybersecurity strategy action plan	0	3	
2. GLOBAL CYBERSECURITY CONTRIBUTION	•		6 (100%)
2.1. Cyber diplomacy engagements	•	3	
2.2. Commitment to international law in cyberspace	•	1	
2.3. Contribution to international capacity building in cybersecurity	0	2	
3. EDUCATION AND PROFESSIONAL DEVELOPMENT	•		10 (100%)
3.1. Cyber safety competencies in primary education	•	2	
3.2. Cyber safety competencies in secondary education	0	2	
3.3. Undergraduate cybersecurity education	0	2	
3.4. Graduate cybersecurity education	0	3	
3.5. Association of cybersecurity professionals	0	1	
4. CYBERSECURITY RESEARCH AND DEVELOPMENT	•		4 (100%)
4.1. Cybersecurity research and development programmes	•	2	-
4.2. Cybersecurity doctoral studies	•	2	

PREVENTIVE CYBERSECURITY INDICATORS

5. CYBERSECURITY OF CRITICAL INFORMATION INFRASTRUCTURE	•		12	(100%)
5.1. Identification of critical information infrastructure	•	3		
5.2. Cybersecurity requirements for operators of critical information	•	3		
nfrastructure				
3.3. Cybersecurity requirements for public sector organisations	•	3		
5.4. Competent supervisory authority	•	3		
5. CYBERSECURITY OF DIGITAL ENABLERS	•		-10-12	(83%)
5.1. Secure electronic identification	•	2		
5.2. Electronic signature	•	2		
5.3. Trust services	•	2		
5.4. Supervisory authority for trust services	•	2		
5.5. Cybersecurity requirements for cloud services	0	2		
5.6. Supply chain cybersecurity	•	2		
. CYBER THREAT ANALYSIS AND AWARENESS RAISING	•		12	(100%)
.1. Cyber threat analysis	•	3	-	
.2. Public cyber threat reports	•	3		
.3. Public cybersecurity awareness resources	•	3		
.4. Cybersecurity awareness raising coordination	•	3		
3. PROTECTION OF PERSONAL DATA	•		4	(100%)
8.1. Personal data protection legislation	•	2	-	
8.2. Personal data protection authority	•	2		
RESPONSIVE CYBERSECURITY INDICATORS				
). CYBER INCIDENT RESPONSE	•		14	(100%)
9.1. National incident response capacity	•	3		
.2. Incident reporting obligations	•	3		
.3. Cyber incident reporting tool	•	2		
0.4. Single point of contact for international cooperation	•	3		
9.5. Participation in international incident response cooperation	0	3		
0. CYBER CRISIS MANAGEMENT	•		7-0	(78%)
0.1. Cyber crisis management plan	•	2		-
0.2. National cyber crisis management exercises	•	3		
0.3. Participation in international cyber crisis exercises	•	2		
0.4. Operational crisis reserve	0	2		
1. FIGHT AGAINST CYBERCRIME	•		16	(100%)
1.1. Cybercrime offences in national law	•	3	-	
1.2. Procedural law provisions	•	3		
1.3. Ratification of or accession to the Convention on Cybercrime	•	2		
1.4. Cybercrime investigation capacity	•	3		
1.5. Digital forensics capacity	•	2		
1.6. 24/7 contact point for international cybercrime	•	3		
2. MILITARY CYBER DEFENCE	•	4	6	(67%)
2.1. Military cyber defence capacity	•	2		
2.2. Military cyber doctrine	0	2		



NCSI is held and developed by e-Governance Academy Foundation Company code: 90007000

Rotermanni 8 10111 Tallinn Estonia P: +372 663 1500 E: ncsi@ega.ee W: www.ega.ee